


S648A

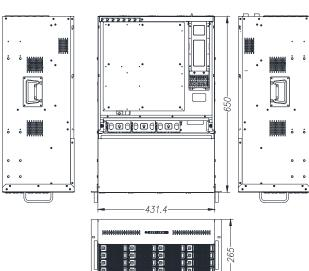
6U Supports 48 SAS3, SATA3 3.5", 2.5" HDD cage 12Gb/s Mini-SAS HD backplane





- Support SAS 3.0 12Gb/s, SATA 3.0 6Gb/s interface or backward compatibility.
- Support 4 pcs SFF-8643 internal MH2 mini-SAS HD interface connector for HBA card.
- Built-in front access USB3.0 port
- SATISFICATION- Whenever you have any queries of products, we'll dive right in and find out the root cause and feedback the best solution.






Specifications

M/B	12"x13" E-ATX, SSI
Drive Bays	48x3.5" hot-swap
	Optional(Internal 2.5"x2)
Front Control	Power ON/OFF,UID,USB3.0
	Power Status, HDD Ststus, Fan
Indicators	Status,Lan Activity
Cooling Fans	80x38 (mm) 7 pcs
HDD Backplane	SAS3.0 SATA3.0 x60 Mini SAS
	HDx15(SFF-8643)
Expansion Slots	7x Low Profile
PSU Form Factor	2U Redundant 80Plus
	1600W Meet CE Rohs
Material	AL6061, 1.2mm SGCC, ABS-PC
Net Weight	24.5 kg
Gross Weight	29.5 kg
Dimensions(DxWxH)	650x431x265(mm)

TOP VIEW



 Motherboards, hard drives, cables and expansion cards are NOT included in chassis.

FRONT VIEW



